

Ref. R V 63 UO3D - 10 Technical Report 1.0

2013.02 n. 855894

15/12/2017

Standard product: Yes

DE-17-002141/00 pos. 1

Worm Gear reducer - catalogue A

Application given data N.A.

Designation: R V 63 UO3D - 10

Mounting position B3, $n_1 = 1400 \text{ [min}^{-1]}$

Accessories and special designs

Reducer/Gearmotor specifications		
Transmission ratio i		10
Output speed n_2	[min ⁻¹]	140
Input speed n_1	[min ⁻¹]	1400
Input power P ₁	[kW]	N.A.
Output torque M_2	[N m]	N.A.
Service factor fs		N.A.
Efficiency		0,89
Mass of gear reducer (without motor)	[kg]	14
Previsional lubricant quantity	[1]	0,8
ISO viscosity grade	[cSt]	320
Nominal Data		
Nominal input power P_{N1}	[kW]	3,01
Nominal output power P_{N_2}	[kW]	2,68
Nominal output torque M_{N2}	[N m]	183
Maximum output torque $M_{2\text{max}}$	[N m]	332
Verifications		
Safety factor on M _{2peak}		N.A.
Thermal power verfication		N.A.
External loads verification		N.A.

Top view with M.P. B3

N.A: Not Applied

15/12/2017



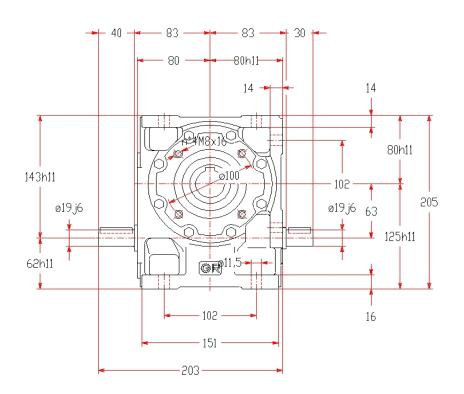
Ref. R V 63 UO3D - 10 Technical Report 1.0

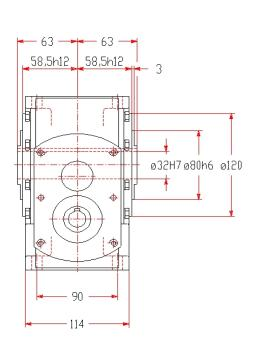
n. 855894

DE-17-002141/00 pos. 1

Worm Gear reducer - catalogue A

Main Dimensions [mm] (only for standard gearbox, in case of non-standard design see the drawing on the next page)





Informations and warnings:

Worm gear pair Z2/Z1 = 30/3; Axial module = 3,3; Helix angle = 19°52'; Static efficiency = 0,69; Statically reversible gear pair; Dynamic reversibility, after running-in, with efficiency > 0,6.

Fastening nuts: M10 UNI 5588. With screw UNI 5737, see pag. 81 Cat. A04 rev.11-06/2

Ref. R V 63 UO3D - 10 Technical Report 1.0

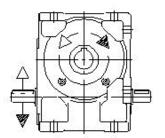
2013.02 n. 855894

15/12/2017

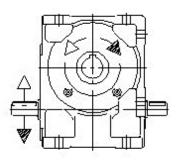
DE-17-002141/00 pos. 1

Worm Gear reducer - catalogue A

Design: UO3D



Mounting position: B3



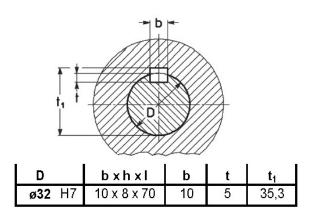
Plugs position

Senza tappo di livello Fornito completo di olio

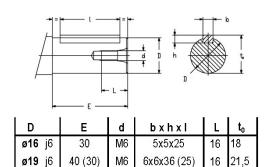
Without oil level plug Supplied filled with oil

▼ = filler plug (in view/not in view)
■ = level plug (in view/not in view)
■ = filler plug (in view/not in view)

Standard hollow low speed shaft



High speed shaft: ø19j6



M8

8x7x45 (25)

21 27

The results of calculations in this document have no validity in terms of warranty. Computing: a) are theoretical, b) are based

ø24

50 (36)