

AMETEK

LAMB ELECTRIC



Model: 119433-13 119433-07

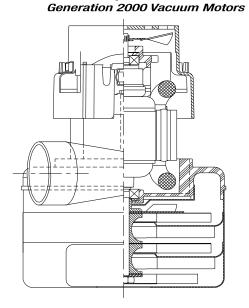
119433-29

DESCRIPTION

- Three stage
- 24 volts
- 5.7"/145 mm diameter
- Double ball bearings
- Single speed
- Tangential bypass discharge
- Thermoset plastic fan end bracket
- Thermoset commutator bracket

DESIGN APPLICATION

- Equipment operating in environments requiring separation of working air from motor ventilating air
- Designed to handle clean, dry, filtered air only



SPECIAL FEATURES

- Suitable for 24 volt DC operation
- UL Recognized, category PRGY2 (E47185)
- Provision for grounding
- Skeleton-frame design
- Epoxy painted fan case
- Patented air seal bearing construction.

U.S. Patent #4,088,424

- The Lamb Electric vacuum motor line offers a wide range of performance levels to meet design needs

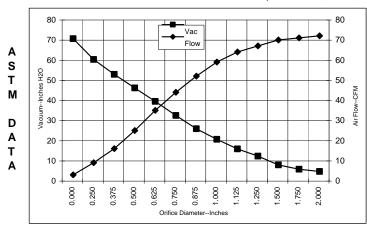
Model 119433-13 is the G2K replacement for model 116515-13

Model 119433-07 features Packard terminal on power leads

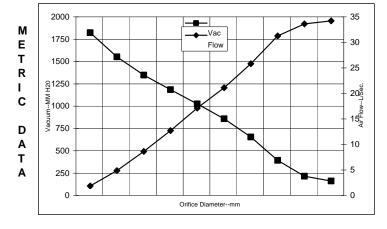
Model 119433-29 features inlet tube 1.5" diameter x 1.0" long

TYPICAL MOTOR PERFORMANCE.*

(At 24 volts, 60Hz, test data is corrected to standard conditions of 29.92 Hg, 68° F.)



Orifice (Inches)	Amps	Watts (In)	RPM	Vac (In.H2O)	Flow (CFM)	Air Watts
2.000	20.9	535	12667	1.7	69.0	13
1.750	21.0	537	12583	2.8	68.0	22
1.500	21.0	540	12533	4.9	67.0	39
1.250	21.4	545	12433	9.3	64.0	69
1.125	21.5	549	12383	12.9	61.0	91
1.000	21.5	550	12300	17.6	56.0	116
0.875	21.5	548	12367	22.9	49.0	132
0.750	21.0	537	12517	29.5	41.0	142
0.625	20.4	522	12933	36.5	32.0	135
0.500	19.4	499	13550	43.1	22.0	111
0.375	18.3	471	14300	49.9	13.0	78
0.250	17.1	443	15200	57.3	6.0	42
0.000	16.1	419	16150	67.6	0.0	0



Orifice	Amps	Watts	RPM	Vac	Flow	Air	
(mm)		(In)		(mm H2O)	(L/Sec)	Watts	
48.0	20.9	536	12630	55	32.4	17	
40.0	21.0	539	12548	108	31.8	34	
30.0	21.5	547	12406	287	29.4	81	
23.0	21.5	549	12350	548	24.0	128	
19.0	21.0	537	12525	753	19.3	142	
16.0	20.4	523	12916	920	15.3	135	
13.0	19.5	501	13488	1078	10.9	113	
10.0	18.5	475	14188	1242	6.8	83	
6.5	17.2	444	15155	1446	3.0	44	
0.0	16.1	419	16150	1717	0.0	0	

Note: Metric performance data is calculated from the ASTM data above.

^{*} Data represents performance of a typical motor sampled from a large production quantity. Individual motor data may vary due to normal manufacturing variations.

Tost Space	24 volts	Minimum Sealed Vacuum	62 N"	OBIEICE	7/8 "	Minimum Vacuum:	19 5"	Maximum Watts:	640

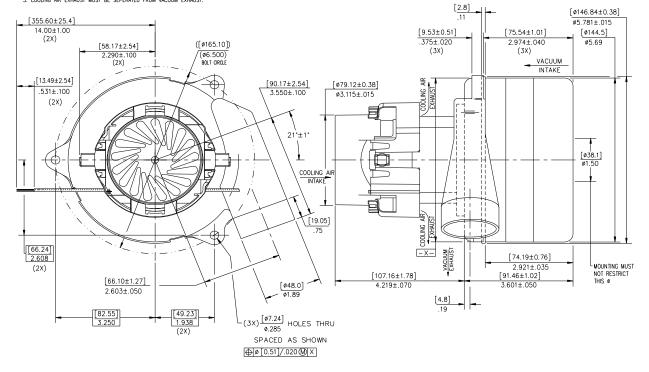
PRODUCT BULLETIN 119433-13/07/29

DIMENSIONS



- 1. LEADS: 14 GA STRANDED, LEADS CAN BE ANY COLOR EXCEPT GREEN OR GREEN WITH YELLOW STRIPE.

 2. MOTOR IDENTIFICATION: MANUFACTURER'S NAME MODEL MINIBER VIOLENCE OF COLOR OF CO
- 1. LOSD; 14 NO 37000LD, CORDO 450 B, MI LOVING CALEFT OVERTOR OF GREEN OF G



IMPORTANT NOTE: Pictorial and dimensional data are subject to change without notice. Contact factory for current revision levels.

WARNING When using AMETEK Lamb Electric bypass motors in machines that come in contact with foam, liquid (including water), or other foreign substances, the machine must be designed and constructed to prevent those substances from reaching the fan system, motor housing, and electrical components. Lamb Electric vacuum motors other than hazardous duty models should not be applied in machines that come in contact with dry chemicals or other volatile materials. Failure to observe these precautions could cause flashing (depending on volatility) or electrical shock which could result in property damage and severe bodily injury, including death in extreme cases. All applications incorporating Lamb Electric motors should be submitted to appropriate organizations or agencies for testing specifically related to the safety of your equipment.

AMETEK/Lamb Electric Division 627 Lake Street Kent, Ohio 44240 U.S.A. Tel: (330) 673-3451

Fax: (330) 673-8994

Ametek GmbH P. O. Box 1251 D-71667 Marbach Germany

Phone: + 49-714-484-9512 Fax: + 49-714-484-9513

AMETEK/Singapore Private Limited 10 Ang Mo Kio Street 65 # 05-12 Techpoint Singapore 2056

Tel: +65-484-2388 Fax: + 65-481-6588

Issued: March, 2000