# Type 590X I/P Transducer

Compact Size, Vibration Insensitive

The Type-590X I/P (current to pressure) transducer converts a variable electrical signal to a linearly proportional pneumatic output. The small size, light weight and immunity to shock and vibration make it ideal for use in process control applications. Conversion technology utilizing open loop control and a low mass magnet produces accurate pressure control at an economical cost. The Type-590X can mount in any position and is impervious to RFI/EMI interference.

• Small Size Allows for dense mounting in panels

## Vibration and Position Insensitive

Unit can mount in any plane and is stable in high vibration environments

Worldwide Safety Approvals

Factory Mutual (FM), Canadian Standards Association (CSA) and ATEX Intrinsically Safe and Non-Incendive certifications

- Din Rail Mounting Ported version comes standard with din rail adapter
- Wide Operating Temperature Limits

## Hazardous Area Classifications

Factory Mutual (FM) & Canadian Standards (CSA) Approvals Intrinsically Safe Entity Parameters Class I, Division 1, Groups A, B, C, D Ui (Vmax) = 30 VDC Suitable for Ii (Imax) = 125 mAClass I, Division 2, Groups A, B, C, D Ci = 0Temp. Code T4 Ta = 75° C Ii = 0Pi = 0.7 watts max.

**ATEX Approvals Intrinsically Safe** II 1 G Ex ia IIC T4 Ta\*= -55° C to 85° C

\*See energy limiting parameters. Refer to ATEX Certificate FM07ATEX0002X.

li (lmax) = 125 mA Ci = 0Li = 0 Pi = 0.7 watts max.

**Entity Parameters** 

Ui (Vmax) = 30 VDC



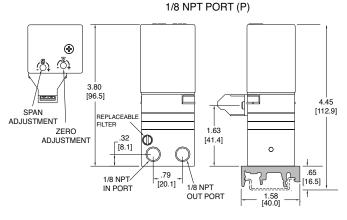






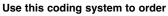
# Type 590X Dimensions

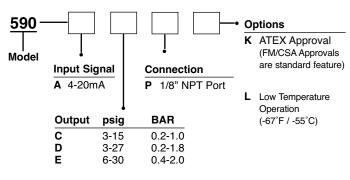




Shown with standard DIN Rail Mounting Kit: P/N 445-766-024

# Ordering Information





### Accessories

Replacement Filter: P/N 449-871-096

### Warranty

ControlAir, Inc. products are warranted to be free from defects in materials and workmanship for a period of eighteen months from the date of sale, provided said products are used according to ControlAir, Inc. recommended usages. ControlAir, Inc.'s liability is limited to the repair, purchase price refund, or replacement in kind, at ControlAir, Inc.'s sole option, of any products proved defective. ControlAir, Inc. reserves the right to discontinue manufacture of any products or change products materials, designs or specifications without notice. Note: ControlAir does not assume responsibility for the selection, use, or maintenance of any product. Responsibility for the proper selection, use, and maintenance of any ControlAir product remains solely with the purchaser and end user.

## Type 590X Specifications

### **Functional Specifications**

P Connection (1/8" NPT)
4-20 mA
3-15 psig 0.20-1.0 BAR 3-27 psig 0.20-1.8 BAR 6-30 psig 0.40-2.0 BAR
6 scfh (170 Nl/hr)
3-15:  22 psig (1.5 BAR) max.    3-27,
2.4 scfm max.
-40°F to 158°F (-40°C to 70°C) Low Temperature Option (L): -67°F to 158°F (-55°C to 70°C)
75% average - 95% short time non-condensing
260 Ohms @ 70°F (21°C)
5.2 volts @ 70°F (21°C)

### **Performance Specifications**

Linearity (Independent)	<±0.5% of span
Hysteresis	<±0.3% of span
Deadband	$<\pm 0.1\%$ of span
Repeatability	<±0.3% of span; <±0.15% of span typical
Mounting Orientation	<±0.5% / 90 degree change
Air Supply Sensitivity	< .3% per 1.5 psig change
Vibration Effect	<±1% up to 10g and 20-80 Hz
Temperature Effect	<±0.75% / 100°F change

### **Physical Specifications**

Housing	NEMA 1 (IP 20)
Port Sizes	1/8" NPT (P-Connection)
Media	Clean, dry, oil-free, instrument air, filtered to 40 micron
Electrical Connections	Terminal block
Mounting	Pipe or DIN rail
Materials	Housing: Chromate-treated aluminum, plastic Elastomers: Buna-N Trim: Stainless steel; brass; zinc-plated steel Cover: Polypropylene
Weight	0.75 lbs (0.34 kg)



8 Columbia Drive / Amherst, NH 03031 USA Website: www.controlair.com Email: sales@controlair.com 603-886-9400 FAX 603-889-1844