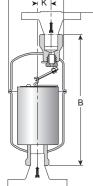
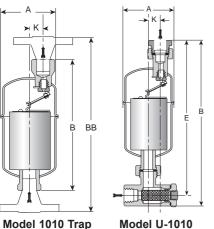


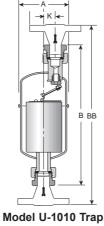
1000 & U-1000 Series Inverted Bucket Steam Traps All Stainless Steel for Vertical Installation (Except U-1000 w/Strainer)

For Pressures to 45 bar...Capacities to 2 000 kg/h









Trap with Strainer

Description

Armstrong 1000 Series stainless steel inverted bucket steam traps normally last three to four times longer than conventional traps used in identical services. Heat-treated stainless steel valves and seats are of the same design, material and workmanship as those used in traps for pressures up to 62 bar and temperatures to 482°C. More compact than cast iron or carbon steel equivalents, 1000 Series traps are ideal for trapping applications such as tracer lines, steam mains and heating/process applications.

For simple installation, inspection and replacement, Armstrong offers U-1000 Series all-stainless steel inverted bucket traps with union connections. U-1000 Series are also offered with integral carbon steel strainers with 0,045" perforated stainless steel screens.

Both the 1000 and U-1000 Series are guaranteed for three years.

Maximum Operating Conditions

Maximum allowable pressure	(vessel design):
Model 1010, 1011:	28 bar @ 427°C
Model U-1010, U-1011:	28 bar @ 260°C
Model 1022:	45 bar @ 316°C
Model U-1022:	31 bar @ 260°C
Model 1013:	31 bar @ 427°C
Maximum operating pressure:	
Model 1010, U-1010:	10,5 bar

Ν

Model 1010, U-1010:	10,5 bar
Model 1011, U-1011:	28 bar
Model 1022:	45 bar @ 316°C
	43 bar @ 371°C
	41,6 bar @ 427°C
Model U-1022:	31 bar
Model 1013:	31 bar

Maximum back pressure:

99% of inlet pressure



Connections

Screwed BSPT and NPT Socketweld Unions Unions with strainer Flanged DIN or ANSI (welded)

Materials

Body: Internals: Valve and seat: Strainer body:

ASTM A240 Grade 304L All stainless steel - 304 Hardened chrome steel - 440F (<38 bar) Titanium (>38 bar) Carbon steel Stainless steel

Options

Strainer screen:

- Stainless steel internal check valve
- Thermic vent bucket 17 bar maximum; for Model 1022 1 bar
- maximum Wiggle wire

Specification

Inverted bucket steam trap, type ... in all stainless steel, freeze resistant, without gaskets, with continuous air venting at steam temperature, freefloating stainless steel mechanism, and orifice at the top of the trap. Maximum allowable back pressure 99% of inlet pressure.

How to Order

- Specify:
 - Model number
 - Size and type of pipe connection
 - . Maximum working pressure that will be encountered or orifice size
 - Any options required

Table ST-104-1. 1000 Series Bottom Inlet, Top Outlet Trap (dimensions in mm)				
Model No.	1010	1011	1022	1013
Pipe Connections	15 – 20	15 – 20	20	25
"A" Body Outside Diameter	70	70	100	100
"B" Face-to-Face (screwed & SW)	152 – 152 / 137 – 144	183 – 183 / 167 – 175	221 / 217	289 / 289
"BB" Face-to-Face (flanged PN40*)	195 – 200	225 – 230	271	375
"K" & Outlet to & Inlet	14	14	23	30
Weight in kg (screwed & SW)	0,7	0,8	2	3,4
Weight in kg (flanged PN40*)	2,1 – 2,8	2,2 - 2,9	4,1	6,0

* Standard flanges are in carbon steel, stainless steel flanges are optional. Other flange sizes, ratings and face-to-face dimensions are available on request. Shade indicates products that are CE Marked according to the PED (97/23/EC). All the other models comply with the Article 3.3 of the same directive.

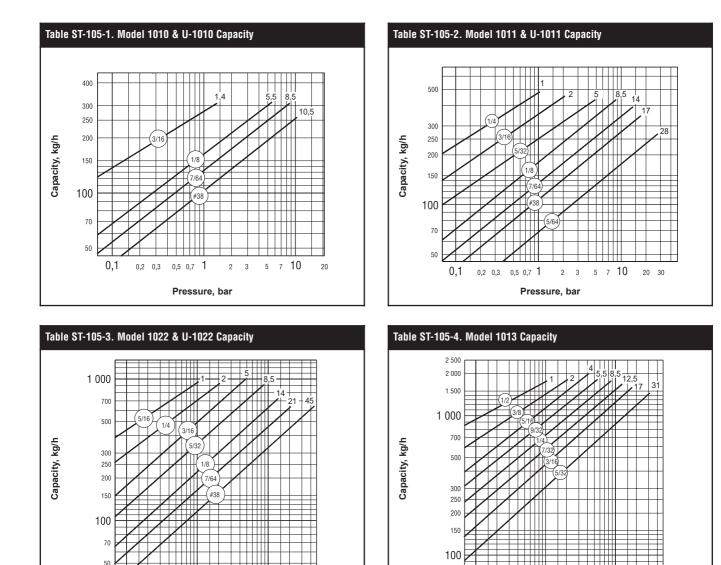
All dimensions and weights are approximate. Use certified print for exact dimensions. Design and materials are subject to change without notice.



1000 & U-1000 Series Inverted Bucket Steam Traps All Stainless Steel for Vertical Installation (Except U-1000 w/Strainer)

For Pressures to 45 bar...Capacities to 2 000 kg/h





6						
Note: #38	orifice in	Model I	I-1022 i	s limited	to 31	har

2 3 5 7 10

0,5 0,7 1

Pressure, bar

20

30

0,1 0,2 0,3

Model No.	U-1010	U-1011	U-1022
Pipe Connections	15 – 20	15 – 20	20
"A" Body Outside Diameter	70	70	97
"B" Face-to-Face (screwed & SW)	202	232	278
"B" Face-to-Face (screwed & SW) with Strainer	241	271	318
"K" © Outlet to © Inlet	14	14	18
Weight in kg (screwed & SW)	1	1,1	1,7
Weight in kg (screwed & SW) with Strainer	1,6	1,7	2,3

0,1 0,2 0,3 0,5 0,7 **1**

Pressure, bar

2 3

5 7 10

20 30

* Standard flanges are in carbon steel, stainless steel flanges are optional. Other flange sizes, ratings and face-to-face dimensions are available on request.

All dimensions and weights are approximate. Use certified print for exact dimensions. Design and materials are subject to change without notice.

