



Application data		
Products		Helical and bevel gear
Area of use		Global (50 Hz)
Input power	[kW]	1.50
Directive		Motor ErP
Efficiency class		efficiency class IE1
Motor type		HBZ - Asynchronous three-phase brake motor with d.c. safety brake
Transmission ratio i i		147.25 - 147.25

Designation: MR 4I 125 UP2A - 24x200 - 155

Mounting position V6 HBZ 90LC 6 230.400-50 B5

Helical gearmotor catalog G technical data

Transmission ratio i		155.00
Output speed n ₂	[min ⁻¹]	5.87
Input speed n ₁	[min ⁻¹]	910
Input power P ₁	[kW]	1.50
Output torque M ₂	[N m]	2,239
Service factor f_S		1.56
Efficiency		0.92
Mass of gearmotor (without motor)	[kg]	93.00
Moment of inertia J_1	[kg m ²]	< 0.0001
Approximate lubricant quantity	[1]	9.40
ISO viscosity grade (ambient temp. 10-40 °C)	[cSt]	320
Input coupling dimensions	[Ø D x P]	24x200
Nominal data		
Nominal input power P_{N1}	[kW]	2.34
Nominal output power P_{N2}	[kW]	2.15
Nominal output torque M_{N2}	[N m]	3,500
Maximum output torque M_{2max}	[N m]	5,600
Gearmotor supplied without oil		
Painting: RAL5010 Blue, C3 ISO 12944-2		
Whole mass (gearmotor + motor)	[kg]	118.00





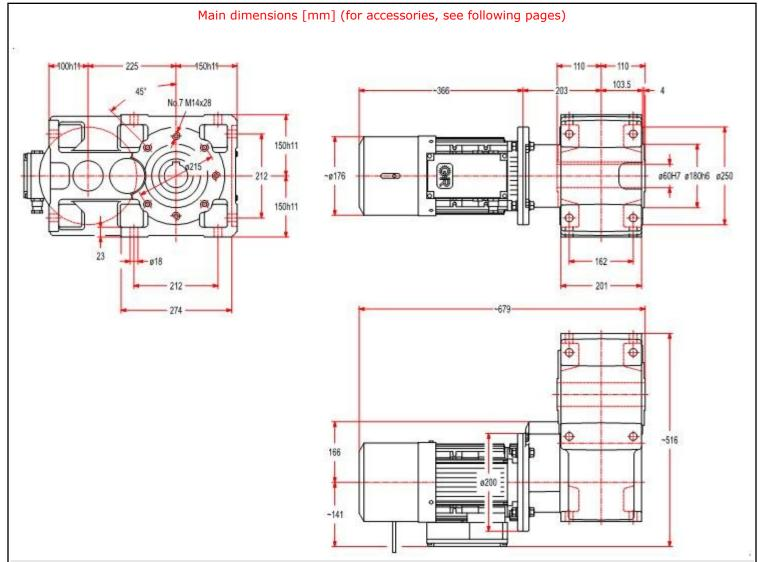
Designation: HBZ 90LC 6 230.400-50 B5

Electric motor technical data TX catalog

Electric motor technical data 1x catalog		
Туре		HBZ 90LC 6
Coupling dimensions Ø D x P		24x200
Power supply	V-Hz	230.400 - 50
Nominal power P_N	[kW]	1.50
Nominal speed n	[min ⁻¹]	910
Motor mass	[kg]	25.00
Directive		ErP
Efficiency class		
Insulation class		F
Temperature rise class		F
Protection grade		IP 55
Duty cycle		S3 70%
Refrigeration method IC STD		IC411
Synchronous speed	[min ⁻¹]	1,000
Power factor cosp		0.680
Moment of inertia J_0	[kg m²]	0.0069
Efficiency		
100 %		73.80
75 %		72.50
50 %		70.00
Nominal data		
Nominal torque M_N	[N m]	15.70
Nominal starting torque M_S		2.70
Maximum torque M_{max}		2.90
Rated current	[A]	4.30
Starting current ratio		4.30

Painting: RAL5010 Blue, C3 ISO 12944-2





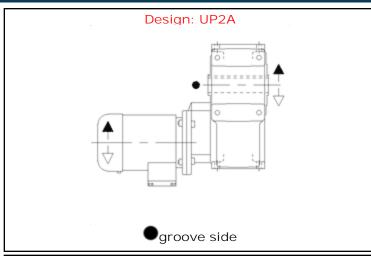
Information


Screws UNI 5737: M 16 x 55 Bolts UNI 5588: M 16

Product liability, application considerations

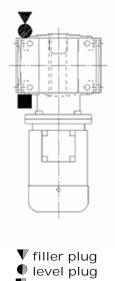
The customer is responsible for the correct selection and application of product in view of its industrial and/or commercial needs, unless the use has been recommended by technical qualified personnel of Rossi, who were duly informed about customer's application purposes. In this case all the necessary data required for the selection shall be communicated exactly and in writing by the customer, stated in the order and confirmed by Rossi. The customer is always responsible for the safety of product applications. Every care has been taken in the drawing up of the catalog to ensure the accuracy of the information contained in this publication, however Rossi can accept no responsibility for any errors, omissions or outdated data. Due to the constant evolution of the state of the art, Rossi reserves the right to make any modification whenever to this publication contents. The responsibility for the product selection is of the customer, excluding different agreements duly legalized in writing and undersigned by the Parties.



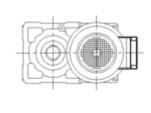




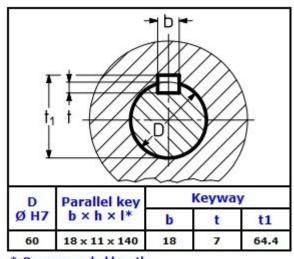




drain plug Terminal box position: TB0



Standard low speed shaft



Recommended length