

Desk Panel DPF Data sheet



DPF

The DPF desk panel is a perfect choice for a wide range of desks and workstations with a demand for either just up and down drive or up, down and memory. The hallmark of the DPF desk panel series is the modern design, which combines classic looks with intuitive, practical use. The up and down buttons have been made extra "user-friendly" as they are shaped "according to the function" meaning the user can feel the differences and it is not necessary to look when operating the system. The DPF is available in a small and compact up/down or with 2 or 3 references or in a M-version which also features memory for storing your favourite positions.



Features:

- Control panel for simple up and down (1, 2 or 3 references) or with 1 reference and memory
- Colour black (RAL 9005) plastic, front cover and buttons or white (RAL 9016) plastic, front cover and buttons.
 Both versions with chrome print. Only DPF1K and DPF1M are available in white.
- Black cable with modular jack plug, 1700 mm (+/-70 mm) straight

Option:

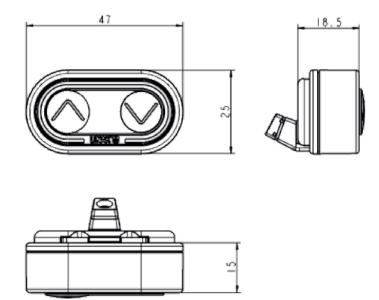
• Different ways of mounting — straight or angled mounting bracket (to be ordered separately)

Usage:

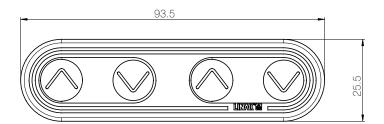
- Ambient temperature +5°C to +40°C
- Compatible with DESKLINE® control boxes
- Approved according to EN 60335-1 and UL962

Dimensions:

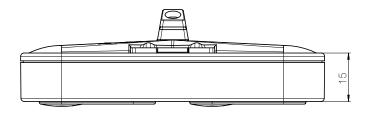
1K-version



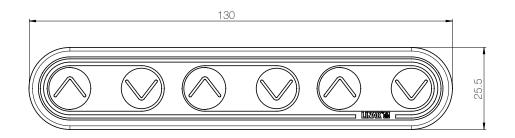
2K-version

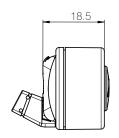


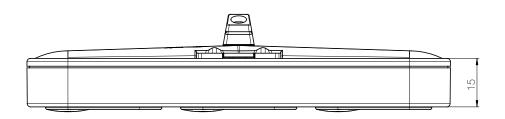




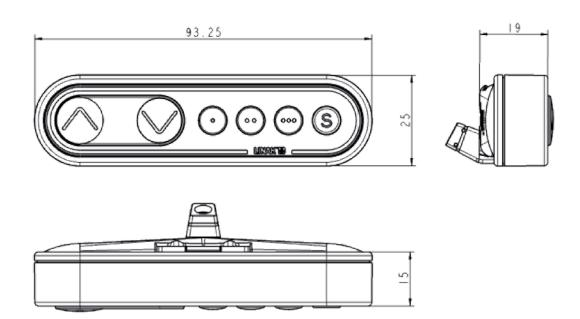
3K-version







M-version

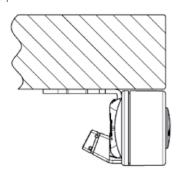


Mounting of the DPF:

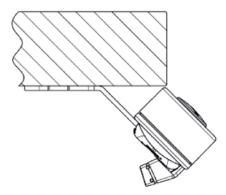
The DPF must be mounted via a mounting bracket. The mounting bracket comes in 4 different versions depending on how the panel should be mounted. Below are some examples on ways to mount:

Example 1: (Article number 914759)

The panel is mounted with a 90° bracket and placed close to the tabletop.

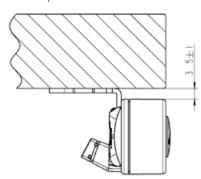


Example 3: (Article number 914760)The panel is mounted with a 45° bracket and placed at the edge of the tabletop.

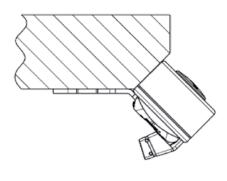


Example 2: (Article number: 914757)

The panel is mounted with a 90° bracket and place with a distance to the tabletop.



Example 4: (Article number 914785)The panel is mounted with a 45° bracket and placed on a tabletop with angled front.



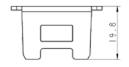
To mount the panel: Just click the panel into the bracket and it is fixed.



Once mounted it is not removable

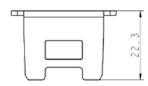
Drawings of the mounting brackets:

Article number 914759

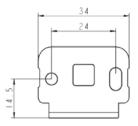


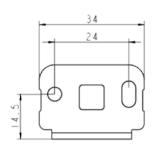


Article number 914757

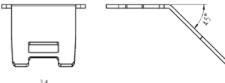


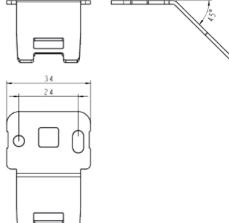




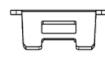


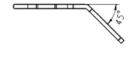
Article number 914760

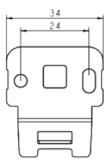




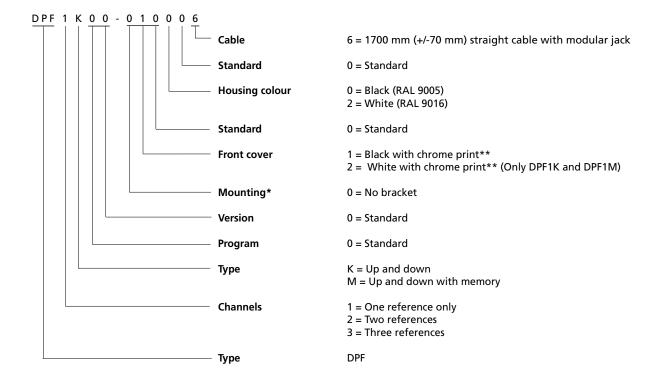
Article number 914785







DPF Ordering example:



- * Brackets must be ordered separately.
- Mounting brackets: (delivered in bags with 100 pieces)

 ** The front cover colour is always the same as the colour of the housing

| Article number | Description |
|----------------|--|
| 914759 | 90° bracket, no distance to the tabletop |
| 914757 | 90° bracket, with distance to the tabletop |
| 914760 | 45° bracket, for a straight table front |
| 914785 | 45° bracket, for angled table front |

Terms of use

The user is responsible for determining the suitability of LINAK products for specific application. LINAK takes great care in providing accurate and up-to-date information on its products.

However, due to continuous development in order to improve its products, LINAK products are subject to frequent modifications and changes without prior notice. Therefore, LINAK cannot guarantee the correct and actual status of said information on its products.

While LINAK uses its best efforts to fulfil orders, LINAK cannot, for the same reasons as mentioned above, guarantee the availability of any particular product. Therefore, LINAK reserves the right to discontinue the sale of any product displayed on its website or listed in its catalogues or other written material drawn up by LINAK.

All sales are subject to the Standard Terms of Sale and Delivery for LINAK. For a copy hereof, please contact LINAK.